# **Theories of Ascent of Sap**

The following points highlight the top four theories of ascent of sap. The theories are:

- 1. Vital Force Theory
- 2. Root Pressure Theory
- 3. Theory of Capillarity
- 4. Cohesion Tension Theory.

## 1. Vital Force Theory:

A common vital force theory about the ascent of sap was put forward by J.C. Bose (1923). It is called pulsation theory. The theory believes that the innermost cortical cells of the root absorb water from the outer side and pump the same into xylem channels.

However, living cells do not seem to be involved in the ascent of sap as water continues to rise upward in the plant in which roots have been cut or the living cells of the stem are killed by poison and heat.

#### 2. Root Pressure Theory:

The theory was put forward by Priestley (1916). Root pressure is a positive pressure that develops in the xylem sap of the root of some plants. It is a manifestation of active water absorption. Root pressure is observed in certain seasons which favour optimum metabolic activity and reduce transpiration. It is maximum during rainy season in the tropical countries and during spring in temperate habitats.

The amount of root pressure commonly met in plants is 1-2 bars or atmospheres. Higher values (e.g., 5-10 atm) are also observed occasionally. Root pressure is retarded or becomes absent under conditions of starvation, low temperature, drought and reduced availability of oxygen.

# There are three view points about the mechanism of root pressure development:

## (a) Osmotic:

Tracheary elements of xylem accumulate salts and sugars. High solute concentration causes withdrawal of water from the surrounding cells as well as from the normal pathway of water absorption. As a result a positive pressure develops in the sap of xylem.

#### (b) Electro-osmotic:

A bioelectric potential exists between the xylem channels and surrounding cells which favour the passage of water into them,

## (c) Nonosmotic:

Differentiating xylem elements produce hormones that function as metabolic sinks and cause movement of water towards them. The living cells surrounding xylem can actively pump water into them.

### **Objections to Root Pressure Theory:**

(i) Root pressure has not been found in all plants. No Of little root pressure has been seen in gymnosperms which have some of the tallest trees of the world,

(ii) Root pressure is seen only during the most favourable periods of growth like spring or rainy season. At this time the xylem sap is strongly hypertonic to soil solution and transpiration rate is low. In summer when the water requirements are high, the root pressure is generally absent,

(iii) The normally observed root pressure is generally low which is unable to raise the sap to the top of trees,

(iv) Water continues to rise upwards even in the absence of roots,

(v) The rapidly transpiring plants do not show any root pressure. Instead a negative pressure is observed in most of the plants,

(vi) The amount of exudation due to root pressure is quite low as compared to the rate of passage through the xylem,

(vii) Absorption in de-topped plants is quite low as compared to intact plants,

(viii) Root pressure disappears in un-favourable environmental conditions while ascent of sap continues uninterrupted,

(ix) Root pressure is generally observed at night when evapotranspiration is low. It may be helpful in re-establishing continuous water chains in xylem which often break under enormous tension created by transpiration.

### 3. Theory of Capillarity:

Water rises in tubes of small diameter, kept in vessel having water, due to force of surface tension or adhesion and cohesion. Water similarly rises up in the walls of xylem channels due to adhesion. Cohesive force present amongst water molecules pulls the water upwards through the xylem channels. The upward movement will continue till the forces of adhesion and cohesion are balanced by the downward pull of gravity.

## **Objections to Theory of Capillarity:**

(i) The value of capillarity is very small. It can raise water to a height of about 1 metre in vessels of normal diameter (0.03 mm). Therefore, if operational it will be useful to only small sized paints,

(ii) Capillarity occurs only when base of the tube dips in container having water. Xylem vessels are not directly connected with soil water,

(iii) Rise due to capillarity will increase when the lumen of vessels is less. Tall plants should, therefore, have narrow vessels as compared to smaller plants. The truth is, however, reverse,

(iv) Capillarity cannot operate in plants having tracheids due to the presence of end walls.

# 4. Cohesion Tension Theory (Cohesion-Tension and Transpiration Pull Theory):

The theory was put forward by Dixon and Joly in 1894. It was further improved by Dixon in 1914. Therefore, the theory is also named after him as Dixon's theory of ascent of sap. Today most of the workers believe in this theory.

#### The main features of the theory are:

## (a) Continuous Water Column:

There is a continuous column of water from root through the stem and into the leaves. The water column is present in tracheary elements. The latter do operate separately but form a continuous system through their un-thickened areas.

Since there are a large number of tracheary elements running together, the blockage of one or a few of them does not cause any breakage in the continuity of water column. The column of water does not fall down under the impact of gravity because forces of transpiration provide both energy and necessary pull. Cohesion, adhesion and surface tension keep the water in place.

## (b) Cohesion or Tensile Strength:

Water molecules remain attached to one another by a strong mutual force of attraction called cohesion force. The mutual attraction is due to hydrogen bonds formed amongst adjacent water molecules (Fig. 11.26). On account of cohesion force, the water column can bear a tension or pull of up to 100 atm.

Therefore, the cohesion force is also called tensile strength. Its theoretical value is about 15000 atm but the measured value inside the tracheary elements ranges between 45 atm to 207 atm.

Water column does not further break its connection from the tracheary elements (vessels and tracheids) because of another force called adhesion force between their walls and water molecules.

Water molecules are attracted to one another more than the water molecules in the gaseous state. It produces surface tension that accounts for high capillarity through tracheids and vessels.

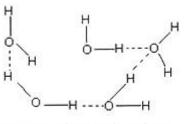


Fig. 11.26. Cohesion force due to hydrogen bonding between water molecules.

### (c) Development of Tension or Transpiration Pull:

Intercellular spaces present amongst mesophyll cells of the leaves are always saturated with water vapours. The latter come from the wet walls of mesophyll cells. The intercellular spaces of mesophyll are connected to the outside air through stomata. Outside air is seldom saturated with water vapours. It has a lower water potential than the moist air present inside the leaf.

Therefore, water vapours diffuse out of the leaves. The mesophyll cells continue to lose water to the intercellular spaces. As a result curvature of meniscus holding water increases resulting in increase in surface tension and decrease in water potential, sometimes to -30 bars. The mesophyll cells withdraw water from the deeper cells as its molecules are held together by hydrogen bonds.

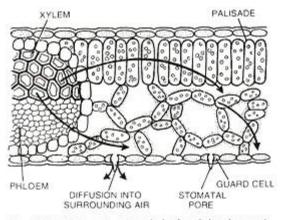


Fig. 11.27. Water movement in leaf and development of pressure gradient between outside air and leaf air spaces, leaf air spaces and mesophyll cells, mesophyll cells and water filled xylem of leaf veins.

The deeper cells in turn obtain water from the tracheary elements. The water in the tracheary elements would, therefore, come under tension. A similar tension is felt in millions of tracheary elements lying adjacent to the transpiring cells.

It causes the whole water column of the plant to come under tension. As the tension develops due to transpiration, it is also called transpiration pull. On account of tension created by transpiration, the water column of the plant is pulled up passively from below to the top of the plant like a rope (Fig. 11.28).

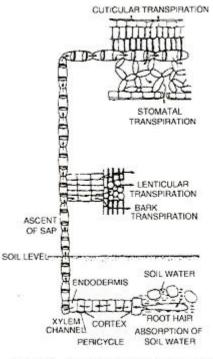


Fig. 11.28. Path of water through the plant.

As a tension of one atmosphere is sufficient to pull water to a height of about 10 metres, a tension of 10-20 atm is sufficient to raise water to the height of the tallest tree over 130 m.

It overcomes, (i) gravitational pull, (ii) resistance of narrow xylem channels and their end walls, (iii) resistance of living cells of the root that lie in the path of water from soil to xylem, (iv) resistance offered by water coming out of narrow capillary pores of the soil.

## **Evidences:**

(i) The rate of water absorption and hence ascent of sap closely follows the rate of transpiration,

(ii) Evaporation of water from a porous pot or atmometer can produce a tension in the water column present in attached tube. It can even raise a column of mercury to sufficient height (Fig. 11.29).

(iii) Shoot attached to a tube having water and dipping in a beaker having mercury can cause the movement of mercury into the tube showing transpiration pull (Fig. 11.30).

(iv) In a branch cut from a rapidly transpiring plant, water snaps away from the cut end showing that the water column is under tension,

(v) With the help of dendrograph it is found that tree trunks contract during the day time and expand during the night. Contraction is caused by narrowing of tracheary elements when the contained water is under tension,

(vi) The maximum tension observed in water column is 10-20 atm. It is sufficient to pull the water to the top of the tallest trees of even more than 130 metres in height. The tension cannot break the continuity of water column as cohesive force of xylem sap is 45 to 207 atm.

(vii) Gymnosperms are at a disadvantage in the ascent of sap because of the presence of tracheids instead of vessels in angiosperms. However, tracheidal xylem is less prone to gravitation under tension. Therefore, most of the tall trees of the world are redwoods and conifers.

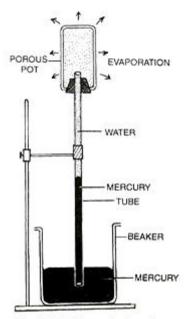


Fig. 11.29. Demonstration of pull due to evaporation.

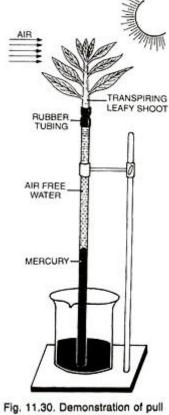


Fig. 11.30. Demonstration of pul due to transpiration.

## **Objections:**

(i) The gases dissolved in sap shall form air bubbles under tension and high temperature. Air bubbles would break the continuity of water column and stop ascent of sap due to transpiration pull, (ii) A tension of up to 100 atm has been reported in the xylem sap by Mac Dougal (1936) while the cohesive force of sap can be as low as 45 atm.

(iii) Overlapping cuts do not stop ascent of sap though they break the continuity of water column.